

# Notified Bodies Survey on certifications and applications (MDR/IVDR)

MDCG & Stakeholders

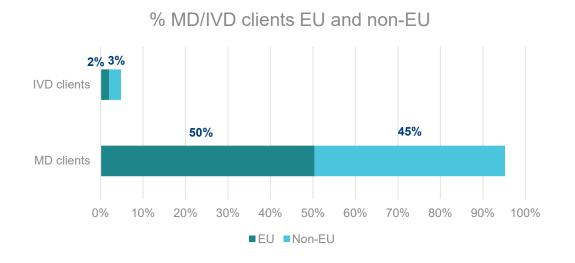
19 May 2022

General data of Notified bodies replies received – April 2022

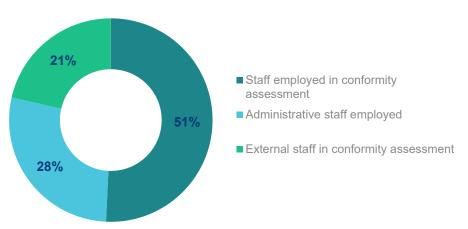
52 replies received – out of 52 notified bodies –

	AIMDD designated	18
	MDD designated	49
$\dashv$	MDR designated	28
	IVDD designated	21
	IVDR designated	7

### Data on staff and clients:





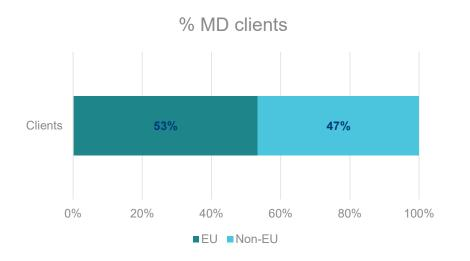






### MD Notified bodies replies received – April 2022

- MDD/AIMDD: 49 replies received out of 49 notified bodies designated under the MDD
  (all notified bodies designated under the AIMDD replied)
- MDR: 28 replies received out of 28 notified bodies designated under the MDR





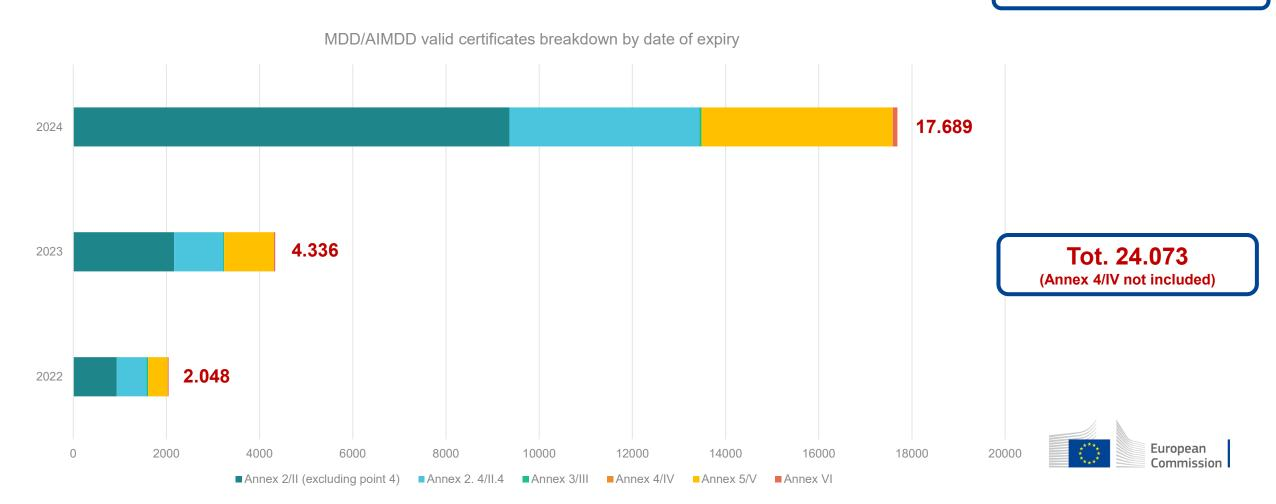
89% of NBs: majority of clients are SMEs





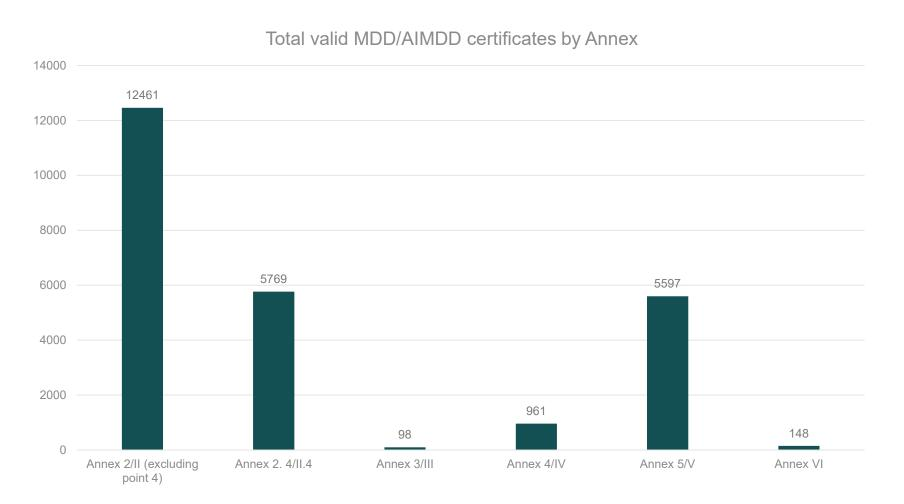


MDD/AIMDD Data (1)





### **MDD/AIMDD Certificates by Annex**



MDD/AIMDD Data (2)

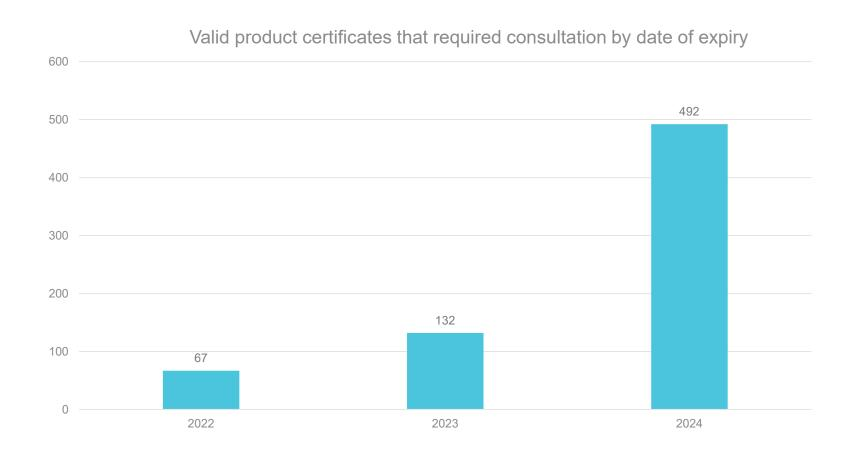
Tot. 25.034





### **MDD/AIMDD Certificates – April 2022**

MDD/AIMDD Data (3)

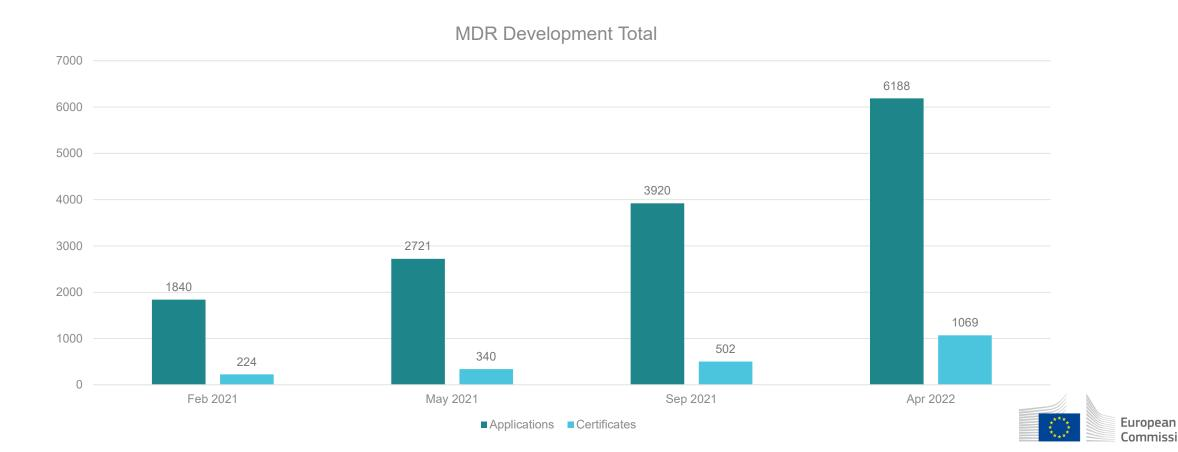






### **MDR Applications filed and Certificates issued**

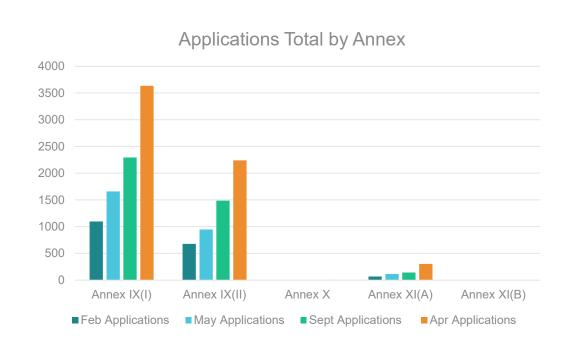
MDR Data (1)

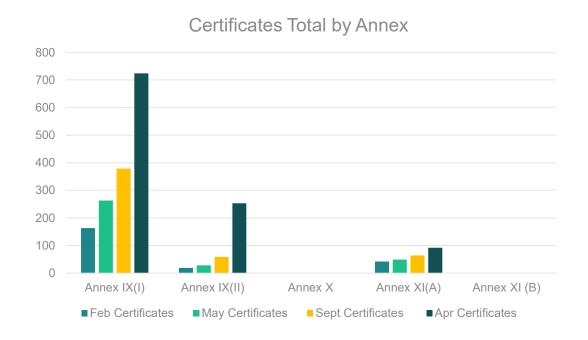




MDR Data (2)

### MDR Certificates and Applications by Annex – Comparison each survey



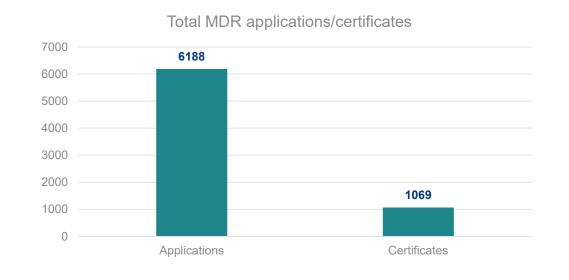


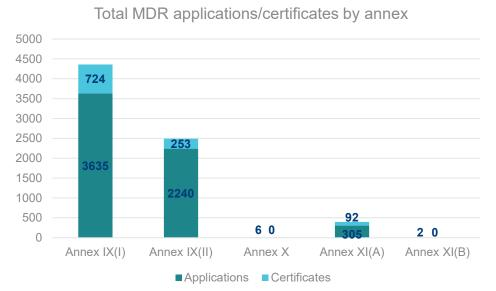




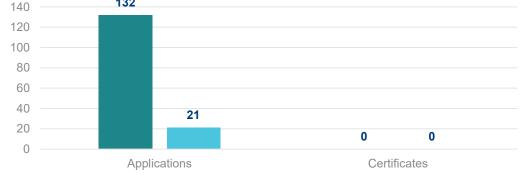
MDR Data (3)

### **MDR Certificates and Applications**









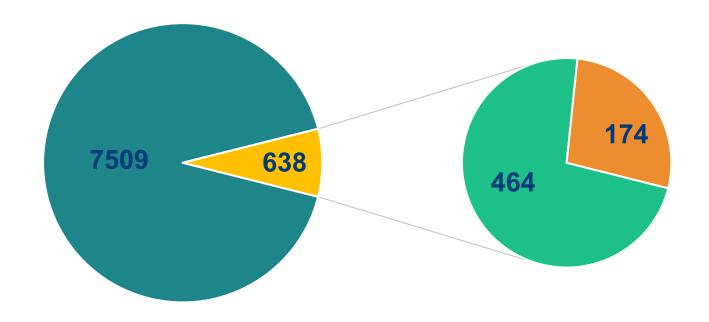
- Devices incorporating medicinal substance
- Devices based on substances or combination of substances





Certificates issued in 2021: 8.147

MDR/MDD/AIMDD certificates issued in 2021

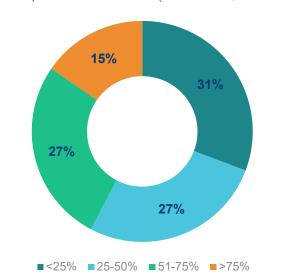




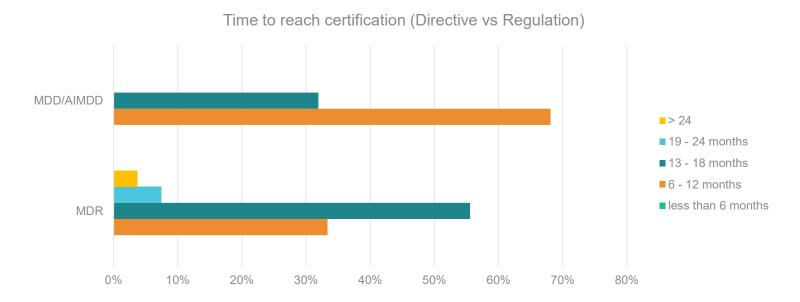


### MDR completeness check and time to reach certification (Directive vs Regulation)

MDR Completeness check\* (Annex VII, Section 4.3)



3/5 of NBs: less than 50% of submission are satisfactory in terms of documentation

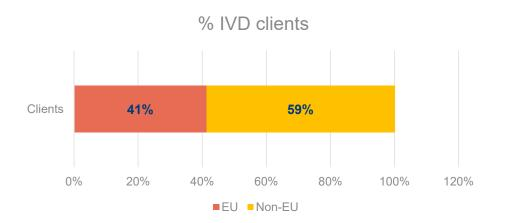


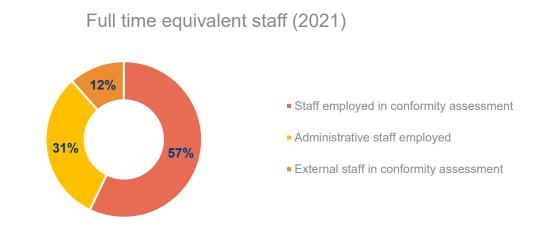




### IVD Notified bodies replies received – April 2022

- IVDD: 21 replies received out of 21 notified bodies designated under the IVDD
- IVDR: 7 replies received out of 7 notified bodies designated under the IVDR





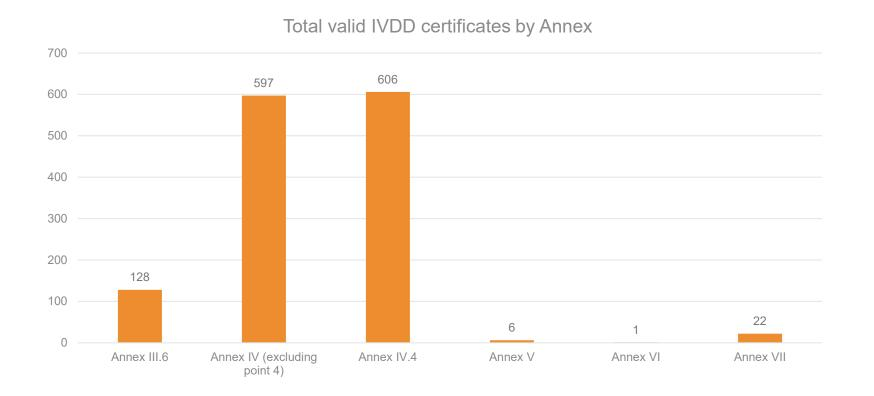
84% of NBs: majority of clients are SMEs





### **IVDD Certificates by Annex**

**IVDD Data** 



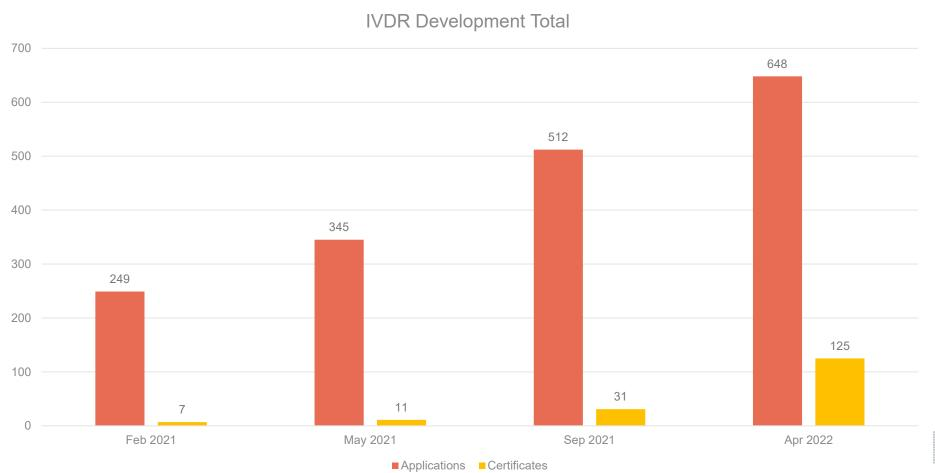
Tot. 1.360





**IVDR Data (1)** 

### **IVDR Applications filed and Certificates issued**

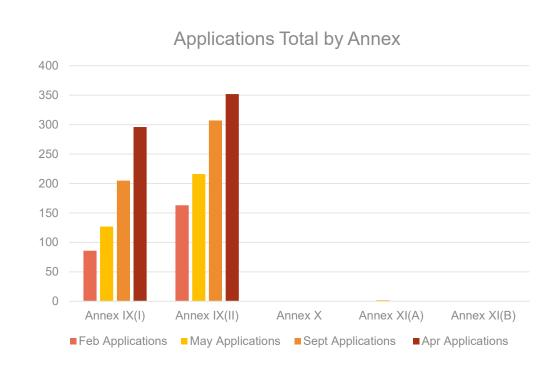


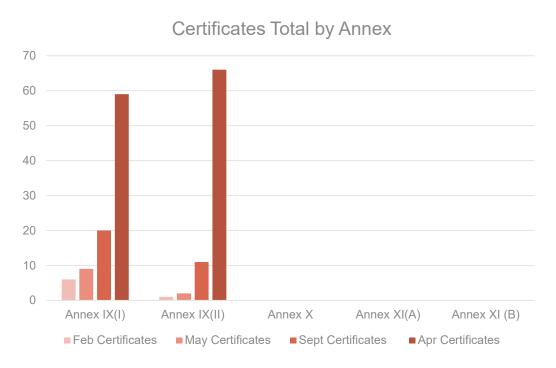




IVDR Data (2)

### IVDR Certificates and Applications by Annex – Comparison each survey



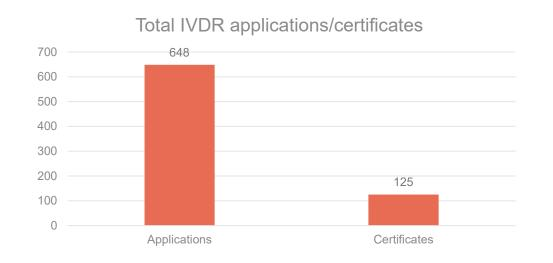


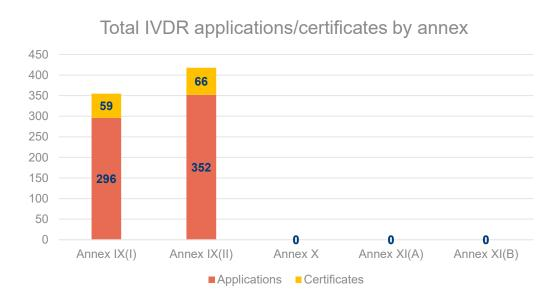




**IVDR Data (3)** 

### **IVDR Certificates and Applications**





### Companion diagnostic devices requiring consultation

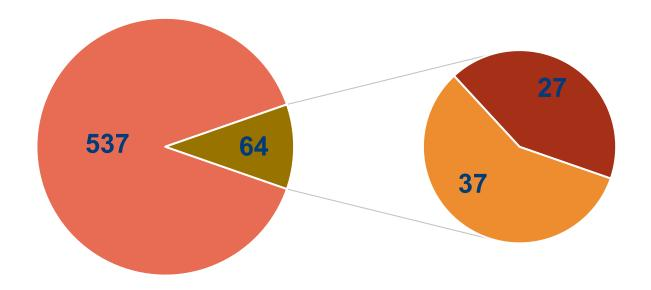






Certificates issued in 2021: 601

IVDR/IVDD certificates issued in 2021

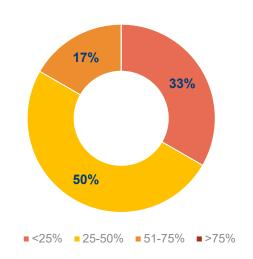




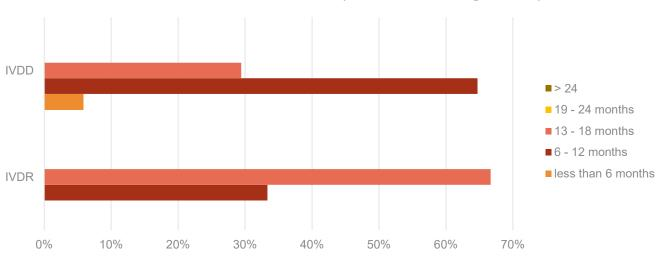


### IVDR completeness check and time to reach a certificate (Directive vs Regulation)

IVDR Completeness check\* (Annex VII, Section 4.3)



Time to reach certification (Directive vs Regulation)



4/5 of NBs: less than 50% of submission are satisfactory in terms of documentation



# Thank you



© European Union 2020

Unless otherwise noted the reuse of this presentation is authorised under the <u>CC BY 4.0</u> license. For any use or reproduction of elements that are not owned by the EU, permission may need to be sought directly from the respective right holders.

